

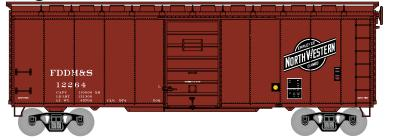
HO 40' Superior Door Box

Announced 3.31.17 **Orders Due: 4.28.17**

ETA: February 2018


Chicago & North Western*(FDDM&S)





ATH73572
ATH73573
HO RTR 40' Superior Door Box, C&NW/FDDM&S #12264
HO RTR 40' Superior Door Box, C&NW/FDDM&S #12270
HO RTR 40' Superior Door Box, C&NW/FDDM&S #12296

Chicago, Burlington & Quincy(C&S)








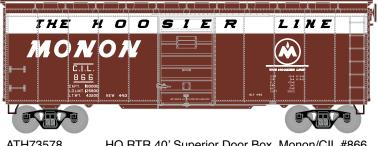
Era: 1970+


Era: 1974+

ATH73575 HO RTR 40' Superior Door Box, CB&Q/C&S #1528
ATH73576 HO RTR 40' Superior Door Box, CB&Q/C&S #1652
ATH73577 HO RTR 40' Superior Door Box, CB&Q/C&S #1797

Monon(CIL)







Era: 1953+

ATH73578 HO RTR 40' Superior Door Box, Monon/CIL #866
ATH73579 HO RTR 40' Superior Door Box, Monon/CIL #870
ATH73580 HO RTR 40' Superior Door Box, Monon/CIL #958

Reading





Era: 1963+

\$27.98_{SRP}



ATH73581 HO RTR 40' Superior Door Box, RDG #18022 ATH73582 HO RTR 40' Superior Door Box, RDG #18038 ATH73583 HO RTR 40' Superior Door Box, RDG #18055

* Union Pacific Licensed Product



HO 40' Superior Door Box

Announced 3.31.17 **Orders Due: 4.28.17**

ETA: February 2018

Southern Pacific*(TNO)







Era: 1958+

ATH73584 HO RTR 40' Superior Door Box, SP/TNO #54504
ATH73585 HO RTR 40' Superior Door Box, SP/TNO #54529
ATH73586 HO RTR 40' Superior Door Box, SP/TNO #54547

Toledo, Peoria & Western







Era: 1964+

ATH73587 HO RTR 40' Superior Door Box, TP&W #605 ATH73588 HO RTR 40' Superior Door Box, TP&W #610 ATH73589 HO RTR 40' Superior Door Box, TP&W #626

Western Maryland







Era: 1953+

ATH73590 HO RTR 40' Superior Door Box, WM #29033 ATH73591 HO RTR 40' Superior Door Box, WM #29075 ATH73592 HO RTR 40' Superior Door Box, WM #29110

All Road Names

PROTOTYPE AND BACKGROUND INFO:

Ubiquitous to an earlier era, the typical post-World War II boxcar was 40 feet in length with a 6-foot door opening in each side. These cars roamed the country in general service hauling such things as eastern merchandise, north western lumber, furniture, paper, auto parts and grain. The shipper made sure his freight fit into the 40-foot general service boxcar if it couldn't be hauled in tank, hopper or gondola cars.

MODEL FEATURES:

- · Superior Door unless noted
- Separately applied roof walk and brake wheel
- · Fully-assembled and ready to run out of the box
- · Highly-detailed, injection-molded body
- · Painted and printed for realistic decoration
- · Weighted for trouble free operation
- Bettendorf trucks with 33" machined metal wheels and RP25 contours operate on all popular brands of track
- Body mounted McHenry operating scale knuckle couplers
- Window packaging for easy viewing plus interior plastic blister safely holds the model for convenient storage
- · Replacement parts available
- Minimum radius: 18"

* Union Pacific Licensed Product

\$27.98_{SRP}

