

HO 60' Berwick High-Cube Box Car

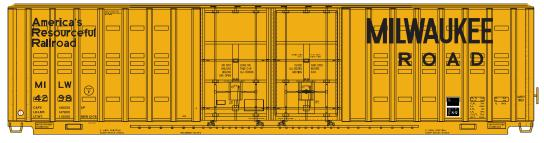
Announced: 10.24.14

Orders Due: 11.28.14

ETA: July 2015

Milwaukee Road








Era: 1978+

ATH96383 #4298 ATH96384 #4301 ATH96385 #4303

Missouri Pacific








Era: 1979+

ATH96386 #269476 ATH96387 #269484 ATH96388 #269490

Norfolk Southern








Era: 1986+

ATH96389

#468123







Era: 1986+

ATH96390 ATH96391 #468127 #468190

* Union Pacific Licensed Product





HO 60' Berwick High-Cube Box Car

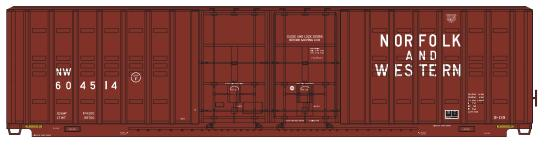
Announced: 10.24.14

Orders Due: 11.28.14

ETA: July 2015

Norfolk & Western







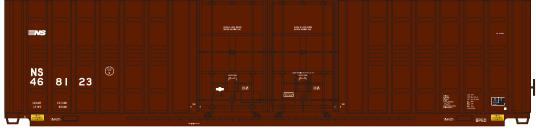
Era: 1974+

ATH96392 ATH96393

#604514 #604517

Southern Railway








Era: 1974+

ATH96394 ATH96395 ATH96396

#43491 #43492 #43495

Union Pacific (ex-MP)







Era: 1996+

ATH96397 ATH96398 ATH96399

#269463 #269474 #269481

MODEL FEATURES

- · Waffle sides
- Separately applied door closure rods, metal grab irons and etched metal end platforms
- 100-Ton roller bearing trucks with 36" wheels
- Wheels with RP25 contours operate on Code 55, 70, 75, 80, 83, and 100 rail
- Fully-assembled and ready-to-run out of the box
- Accurately painted and printed for prototypical realism
- Highly-detailed, injection-molded body
- Separate wireform grab irons, etched metal coupler crossover platforms Coupler

- · Machined metal wheels
- Underframe detail: air brake reservoir, control valve, and brake cylinder with plumbing and brake rod details
- · Weighted for trouble free operation
- Body-mounted, McHenry operating scale knuckle couplers
- Multiple road numbers
- Window packaging for easy viewing, plus interior plastic blister safely holds the model for convenient storage
- · Replacement parts available
- Minimum radius: 18"
- · Recommended radius: 22"

* Union Pacific Licensed Product

