HO GE Dash 9-44CW (C44-9W)

The arm

Announced: 05.23.14

Orders Due: 06.27.14

ETA:January 2015

Santa Fe







ROAD NAME FEATURES

- · Gullwing Cab
- High mounted numberboards
- Short-short-short grille configuration

British Columbia Railway



ATH77982 #4645 ATH77983 #4647 ATH77984 #4652



ROAD NAME FEATURES

- · High mounted numberboards
- Tall-short-short grille configuration

Chicago and North Western



ATH77985 ATH77986 ATH77987 #8663 #8717 #8727

ROAD NAME FEATURES

- Low mounted numberboards
- Short-short-short grille configuration

ROAD NUMBER FEATURES

#8663

· Large style snow plow

#8717 and #8727

- · Operation Lifesaver scheme
- Large style snow plow

\$119.98



HO GE Dash 9-44CW

Announced: 05.23.14

Orders Due: 06.27.14



(C44-9W) Burlington Northern Santa Fe



ATH97988 ATH97989 ATH97990 #964 #1004 #1016

ROAD NAME FEATURES

- · Gullwing Cab
- High mounted numberboards
- Heritage I
- Walkway color per prototype
- · Tall-short-short grille configuration

ROAD NUMBER FEATURES

#964

· Flat red Walkways


#1004 and #1016

· Orange walkways

Norfolk Southern




ATH77991 #9251 ATH77992 #9253 ATH77993 #9256



ROAD NAME FEATURES

- · High mounted numberboards
- · 25th Anniversary Operation Lifesaver scheme
- Tall-short-tall grille configuration

Union Pacific*



ATH77994 ATH77995 ATH77996 #9578 #9615 #9730

ROAD NAME FEATURES

- Yellow frame stripe
- · Short-short grille configuration

ROAD NUMBER FEATURES

#9578 and #9615

High mounted numberboards

· Low mounted numberboards

* Union Pacific Licensed Product



HO GE Dash 9-44CW

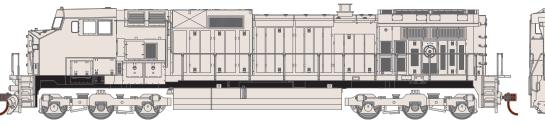
(C44-9W) Undecorated

Orders Due: 06.27.14 ETA: January 2015

Announced: 05.23.14







ATH77997

ROAD NAME FEATURES

- · Low mounted numberboards
- · Tall-short-tall grille configuration

MODEL FEATURES

- Sunshades
- 4,000 gallon fuel tank
- Fully-assembled and ready-to-run out of the box
- See-through cab windows
- See-through radiator fans and dynamic brake fan (if applicable)
- · Separately-applied horn and wire grab irons
- · Celcon handrails for scale appearance
- Frame-mounted bell
- Quick Plug[™] plug and play technology: DCC ready with both 8 and 9 pin connector
- Bi-directional constant lighting so headlight brightness remains consistent
- Incandescent bulbs for realistic appearance
- McHenry operating scale knuckle couplers
- All-wheel drive with precision gears for smooth and quiet operation
- Heavy die-cast frame for greater traction and more pulling power
- All-wheel electrical pickup provides reliable current flow
- 5-pole skew wound motor with precision-machined flywheels and multi-link drive train for trouble free operation
- Minimum radius: 18"
- · Visit our website for additional features