

HO 50' Ice Reefer


Announced 04.24.15

Orders Due: 05.22.15

ETA: February 2016

Chicago Burlington & Quincy





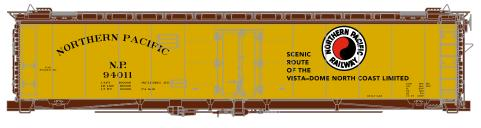


Era: 1940+

ATH94572 HO RTR 50' Ice Reefer, CB&Q #303 ATH94573 HO RTR 50' Ice Reefer, CB&Q #312 ATH94667 HO RTR 50' Ice Reefer, CB&Q #322

Northern Pacific





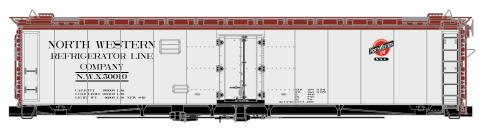


Era: 1955+

ATH94668 HO RTR 50' Ice Reefer, NP #94011 ATH94669 HO RTR 50' Ice Reefer, NP #94047 ATH94670 HO RTR 50' Ice Reefer, NP #94082

Chicago & NorthWestern







Era: 1940+

ATH94671 HO RTR 50' Ice Reefer, C&NW #50010 ATH94672 HO RTR 50' Ice Reefer, C&NW #50027 ATH94673 HO RTR 50' Ice Reefer, C&NW #51022

\$26.98





HO 50' Ice Reefer

Announced 04.24.15

Orders Due: 05.22.15

ETA: February 2016

Santa Fe



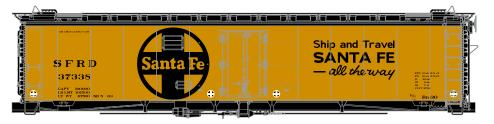




Era: 1940+

ATH94674 HO RTR 50' Ice Reefer, SF #37292 ATH94675 HO RTR 50' Ice Reefer, SF #37327 ATH94676 HO RTR 50' Ice Reefer, SF #37357








Era: 1940+

ATH94677 HO RTR 50' Ice Reefer, SF #37308 ATH94678 HO RTR 50' Ice Reefer, SF #37338 ATH94679 HO RTR 50' Ice Reefer, SF #37388

Milwaukee Road







Era: 1940+

ATH94839 ATH94840 ATH94875 HO RTR 50' Ice Reefer, Milwaukee Road #89003 HO RTR 50' Ice Reefer, Milwaukee Road #89044 HO RTR 50' Ice Reefer, Milwaukee Road #89098

Separately applied door latch barsSeparately applied end tack boards

Photo-etched brake platformMachined RP25 profile metal wheels

All Roads

MODEL FEATURES:

- Fully assembled and ready for your layout
- · Newly tooled National B-1 trucks
- Includes molded and wire form grab irons, stirrup steps and recessed ladders
- Positionable Santa Fe-style reversed ice hatches with etched hatch stops

ned

Non-ATSF Models: These colorful cars are intended to capture the flavor of vintage 50' Ice Reefers. They are not intended to be prototypically accurate.

· McHenry scale knuckle spring couplers installed

\$26.98

