


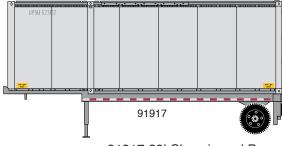
56' Well Car with 28' Parcel Containers

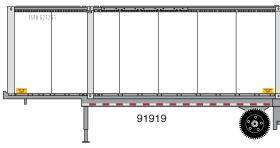


Era: 1990s to present

- Fully assembled
- Razor-sharp printing and painting
- McHenry® scale knuckle spring couplers
- Will hold 40', 45', 48' or 53' containers
- Perfect for small home layouts
- RP25 profile machined 33" metal wheel sets
- Weighted for optimum performance

28' Parcel Container and Chassis





91917 28' Chassis and Parcel Container (gray) #1	\$19.98
91918 28' Chassis and Parcel Container (gray) #2	\$19.98
91919 28' Chassis and Parcel Container (white) #1	\$19.98
91920 28' Chassis and Parcel Container (white) #2	\$19.98

Era: 1990s to present

Fully assembled

- · Razor-sharp printing and painting
- These are seen as pig flat loads and on the highways nationwide every day

Athearn Trains • 1550 Glenn Curtiss Street • Carson, CA • 90746 310-763-7140 • fax 310-763-7449 • www.athearn.com