

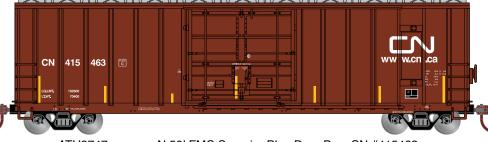
N 50' FMC Superior Plug Door

Announced 12.30.16

Orders Due: 1.27.17 ETA: November 2017

Canadian National

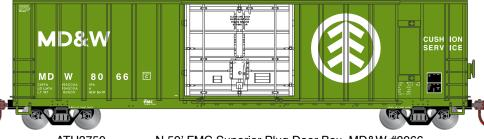




ATH3747 N 50' FMC Superior Plug Door Box, CN #415463 ATH3748 N 50' FMC Superior Plug Door Box, CN #415487 ATH3749 N 50' FMC Superior Plug Door Box, CN #415492

Minnesota Dakota & Western





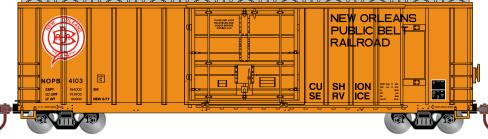


Era: 1979-

ATH3750 N 50' FMC Superior Plug Door Box, MD&W #8066 ATH3751 N 50' FMC Superior Plug Door Box, MD&W #8081 N 50' FMC Superior Plug Door Box, MD&W #8095 ATH3752

New Orleans Public Belt





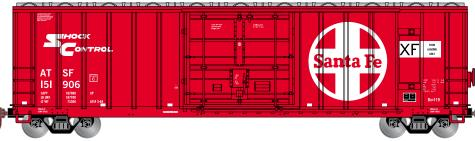
ATH3753 N 50' FMC Superior Plug Door Box, NOPB #4103 ATH3754 N 50' FMC Superior Plug Door Box, NOPB #4127 N 50' FMC Superior Plug Door Box, NOPB #4163 ATH3755

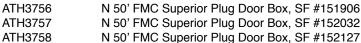






\$21.98_{SRP}









N 50' FMC Superior Plug Door

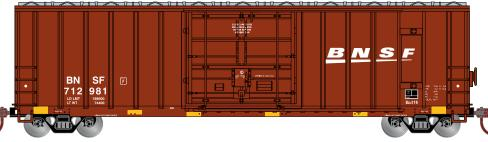
Announced 12.30.16

Orders Due: 1.27.17

ETA: November 2017

Burlington Northern Santa Fe








Era: 2005+

ATH3759 N 50' FMC Superior Plug Door Box, BNSF #712981 ATH3760 N 50' FMC Superior Plug Door Box, BNSF #712988 ATH3761 N 50' FMC Superior Plug Door Box, BNSF #712997

Norfolk Southern







Era: 2000+

ATH3762 N 50' FMC Superior Plug Door Box, NS/SOU #18077 ATH3763 N 50' FMC Superior Plug Door Box, NS/SOU #18087 ATH3764 N 50' FMC Superior Plug Door Box, NS/SOU #18096

All Road Names

PROTOTYPE AND BACKGROUND INFO:

It was the mid 1970s, and the incentive per diem box car boom was just beginning. New, brightly painted box cars seemed to appear overnight. Many were lettered for various short lines. FMC (Food Machinery Corporation) was a significant builder of many of these cars. The 50' outside post, non-terminating end box car, became the foundation for new per diem cars built in the 1970s. The 50' FMC cars also varied in door configuration and style to better suit each customer. These models can still be seen today in the modern railroading scene.

MODEL FEATURES:

- Three road numbers each
- · Scale profile brake wheel
- · Roller bearing trucks
- · Fully-assembled and ready-to-run out of the box
- · Accurately painted and printed
- Highly detailed, injection molded body
- · Machined metal wheels
- · Screw mounted trucks
- · McHenry knuckle couplers
- · Weighted for trouble free operation
- · Clear plastic jewel box for convenient storage
- · Operates on Code 55 and 80 rail
- Minimum radius: 9 3/4"

\$21.98_{SRP}