


#### HO 50' FMC Double Door

Announced 4.27.18 Orders Due: 5.25.18

ETA: April 2019

# British Columbia Hydro Railway






HO RTR 50' FMC Double Door Box, BCH #642 ATH27201 ATH27202 HO RTR 50' FMC Double Door Box, BCH #657 HO RTR 50' FMC Double Door Box, BCH #664 ATH27203

### Hartford & Slocomb






HO RTR 50' FMC Double Door Box, HS #4008 ATH27204 HO RTR 50' FMC Double Door Box, HS #4027 ATH27205 ATH27206 HO RTR 50' FMC Double Door Box. HS #4082

# McCloud River Railway



Era: 1976+



HO RTR 50' FMC Double Door Box, MR #2089 ATH27207 ATH27208 HO RTR 50' FMC Double Door Box, MR #2134 ATH27209 HO RTR 50' FMC Double Door Box, MR #2156

## Canadian Pacific ex Procor




R 0 C 0

019

e.

Era: 1991+










## HO 50' FMC Double Door

Announced 4.27.18

Orders Due: 5.25.18 ETA: April 2019

### **Union Pacific\***








Era: 1974+

ATH27213 ATH27214 ATH27215

HO RTR 50' FMC Double Door Box, UP #300303 HO RTR 50' FMC Double Door Box, UP #300387 HO RTR 50' FMC Double Door Box, UP #300429

#### Wisconsin Central







Fra: 1989+

ATH27216 ATH27217 ATH27218

HO RTR 50' FMC Double Door Box, WC #43609 HO RTR 50' FMC Double Door Box, WC #43617 HO RTR 50' FMC Double Door Box, WC #43654

#### **All Road Names**

#### PROTOTYPE AND BACKGROUND INFO:

It was the mid 1970s, and the incentive per diem box car boom was just beginning. New, brightly painted box cars seemed to appear overnight. Many were lettered for various short lines. FMC (Food Machinery Corporation) was a significant builder of many of these cars. The 50' outside post, non-terminating end box car, became the foundation for new per diem cars built in the 1970s. The 50' FMC cars also varied in door configuration and style to better suit each customer. These models can still be seen today in the modern railroading scene.

#### **MODEL FEATURES:**

- · Fully-assembled and ready to run out of the box
- · Highly-detailed, injection-molded body
- · Separately applied grab irons, end ladders and brake wheel
- · Photo-etched cross-over platform
- · Painted and printed for realistic decoration
- · Weighted for trouble free operation
- · Newly-tooled 70T Roller Bearing trucks
- · 33" machined metal wheels with RP25 contours operate on all popular brands of track
- · Body mounted McHenry operating scale knuckle couplers
- · Window packaging for easy viewing plus interior plastic blister safely holds the model for convenient storage
- · Replacement parts available
- · Minimum radius: 18"

