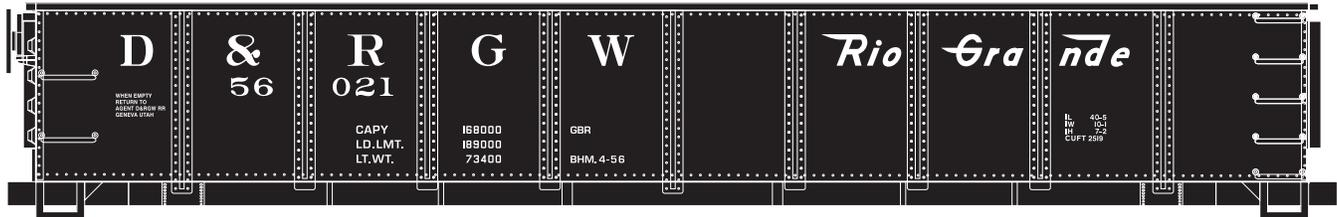




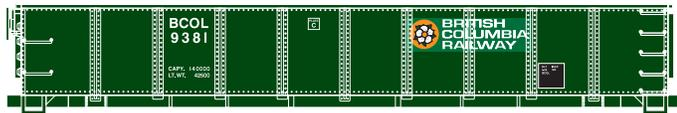
Announced: 6-23-09
Orders Due: 7-17-09
 ETA: October 2009

40' Gondola

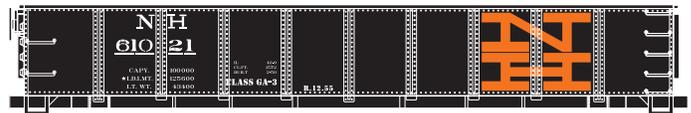


Era: 1940s -1960s


- Fully assembled
- Razor-sharp printing and painting
- McHenry® scale knuckle spring couplers
- Ex-MDC tooling
- Perfect for small home layouts
- RP25 profile machined 33" metal wheel sets
- Weighted for optimum performance



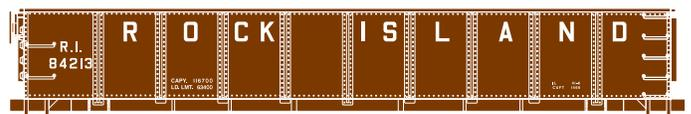
- ___ 94337 BC Rail #1 \$15.98
- ___ 94338 BC Rail #2 \$15.98



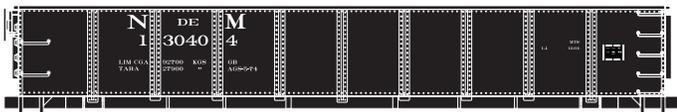
- ___ 94343 New Haven #1 \$15.98
- ___ 94344 New Haven #2 \$15.98



- ___ 94339 D&RGW #1 \$15.98*
- ___ 94340 D&RGW #2 \$15.98*



- ___ 94345 Rock Island #1 \$15.98*
- ___ 94346 Rock Island #2 \$15.98*



- ___ 94341 N de M #1 \$15.98
- ___ 94342 N de M #2 \$15.98

Athearn Trains • 1550 Glenn Curtiss Street • Carson, CA • 90746
 310-763-7140 • fax 310-763-7449 • www.athearn.com