

### HO 50' FMC Double Door


Announced 1.26.18 **Orders Due: 2.23.18** 

ETA: January 2019

## **British Columbia Railway**



Era: 1976+




ATH27183 HO RTR 50' FMC Double Door Box, BCOL #841629 ATH27184 HO RTR 50' FMC Double Door Box, BCOL #841667 ATH27185 HO RTR 50' FMC Double Door Box, BCOL #842056

## **Burlington Northern**



=ra: 1980+




ATH27186 HO RTR 50' FMC Double Door Box, BN #370215
ATH27187 HO RTR 50' FMC Double Door Box, BN #370287
ATH27188 HO RTR 50' FMC Double Door Box, BN #370334

# Chicago & North Western\*



Era: 1978+



ATH27189 HO RTR 50' FMC Double Door Box, C&NW #67703 ATH27190 HO RTR 50' FMC Double Door Box, C&NW #67727 ATH27191 HO RTR 50' FMC Double Door Box, C&NW #67735

## Chesapeake & Ohio



Era: 1981+
















#### HO 50' FMC Double Door

Announced 1.26.18 Orders Due: 2.23.18

ETA: January 2019

## Northern Alberta Railway





Era: 1979-

ATH27195 HO RTR 50' FMC Double Door Box, NAR #050116 ATH27196 HO RTR 50' FMC Double Door Box, NAR #050135 ATH27197 HO RTR 50' FMC Double Door Box, NAR #050163

#### Western Pacific\*









Fra: 1978+

ATH27198 HO RTR 50' FMC Double Door Box, WP #38037 ATH27199 HO RTR 50' FMC Double Door Box, WP #38069 ATH27200 HO RTR 50' FMC Double Door Box, WP #38115

### **All Road Names**

#### PROTOTYPE AND BACKGROUND INFO:

It was the mid 1970s, and the incentive per diem box car boom was just beginning. New, brightly painted box cars seemed to appear overnight. Many were lettered for various short lines. FMC (Food Machinery Corporation) was a significant builder of many of these cars. The 50' outside post, non-terminating end box car, became the foundation for new per diem cars built in the 1970s. The 50' FMC cars also varied in door configuration and style to better suit each customer. These models can still be seen today in the modern railroading scene.

#### **MODEL FEATURES:**

- · Fully-assembled and ready to run out of the box
- Highly-detailed, injection-molded body
- · Separately applied grab irons, end ladders and brake wheel
- · Photo-etched cross-over platform
- · Painted and printed for realistic decoration
- · Weighted for trouble free operation
- 33" machined metal wheels with RP25 contours operate on all popular brands of track
- · Body mounted McHenry operating scale knuckle couplers
- · Window packaging for easy viewing plus interior plastic blister safely holds the model for convenient storage
- · Replacement parts available
- · Minimum radius: 18"

