

#### **EMD** Demonstrator

ETA: August 2016

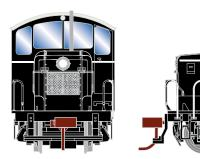




RND89550

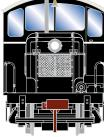
HO EMD Model 40, Demonstrator

## **Black**

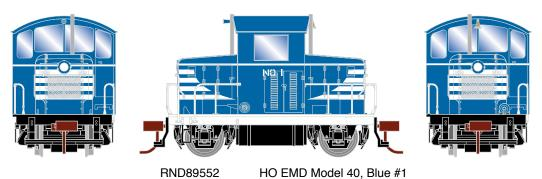









#### Blue











RND89554

HO EMD Model 40, Red #3



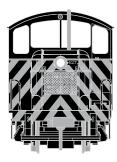




Santa Fe



ETA: August 2016







RND89562

HO EMD Model 40, SF #427

#### **Baltimore & Ohio**







## Rio Grande\*






## **New York Central**

ETA: August 2016








RND89565

HO EMD Model 40, NYC #505

# Pennsylvania







RND89566

HO EMD Model 40, PRR #8311

# Southern Pacific\*



HO EMD Model 40, SP #1899





## All Road Names

ETA: August 2016

#### LOCOMOTIVE FEATURES:

- · Separately-applied horn, exhaust stacks, bell
- · See-through cab windows
- · Fully-assembled and ready-to-run out of the box
- Painted and printed for realistic decoration
- Highly detailed, injection molded body
- · Celcon handrails for scale appearance
- Quick Plug<sup>™</sup> plug and play technology: DCC ready with 8 pin connector
- Bi-directional constant lighting so headlight brightness remains consistent
- LED lighting
- · McHenry operating scale knuckle couplers

- All-wheel drive with precision gears for smooth and quiet operation
- Heavy die-cast frame for greater traction and more pulling power
- All-wheel electrical pickup provides reliable current flow
- RTR motor with precision-machined flywheels for trouble free operation
- Wheels with RP25 contours operate on Code 55, 70, 75, 83, 80, 100 rail
- Window packaging for easy viewing, plus interior plastic blister safely holds the model for convenient storage
- · Replacement parts available including motor brushes
- Minimum radius: 15"

DCC:	Ready
Sound:	No
Minimum Age Recommendation:	14 years
Experience Level:	Beginner
Recommended Environment:	Indoor

