


HO RTR 50' FMC Offset Double Door Box Car

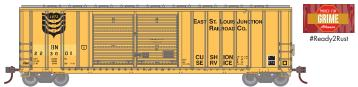
ETA: December 2021

BN-ex Galveston Wharves



ATH98501HO RTR 50' FMC Offset Double Door Box, BN (ex-GWF) #223428ATH98502HO RTR 50' FMC Offset Double Door Box, BN (ex-GWF) #223489ATH98503HO RTR 50' FMC Offset Double Door Box, BN (ex-GWF) #223494

BN-ex East St. Louis Junction Railroad



ATH98507HO RTR 50' FMC Offset Double Door Box, BN (ex-ESLJ) #223601ATH98508HO RTR 50' FMC Offset Double Door Box, BN (ex-ESLJ) #223602ATH98509HO RTR 50' FMC Offset Double Door Box, BN (ex-ESLJ) #223613

Sierra Railroad



ATH98513HO RTR 50' FMC Offset Double Door Box, SERA #5030ATH98514HO RTR 50' FMC Offset Double Door Box, SERA #5035ATH98515HO RTR 50' FMC Offset Double Door Box, SERA #5040

Northern California Shortlines




ATH98519 HO RTR 50' FMC Offset Double Door Box, AMR/SERA/YW (3)
3-pack includes one each of Arcata & Mad River, Sierra Railroad and Yreka Western in a different road number than the singles.

\$34.98 SRP - Individual

HORIZ.

BN-ex Union Railroad of Oregon




ATH98504HO RTR 50' FMC Offset Double Door Box, BN (ex-UO) #223532ATH98505HO RTR 50' FMC Offset Double Door Box, BN (ex-UO) #223667ATH98506HO RTR 50' FMC Offset Double Door Box, BN (ex-UO) #223671

Arcata & Mad River



ATH98510HO RTR 50' FMC Offset Double Door Box, AMR #1009ATH98511HO RTR 50' FMC Offset Double Door Box, AMR #1071ATH98512HO RTR 50' FMC Offset Double Door Box, AMR #1078

Yreka Western



ATH98516HO RTR 50' FMC Offset Double Door Box, YW #25108ATH98517HO RTR 50' FMC Offset Double Door Box, YW #25125ATH98518HO RTR 50' FMC Offset Double Door Box, YW #25172

PRIMED FOR GRIME MODELS FEATURE:

- Faded base colors matched to the prototype, the perfect starting point for adding grime and rust
- GRIME #Ready2Rust
- Patches applied and shaped per road number matching each corresponding side to the prototype
- Duplicated look and feel of "In Service" equipment; "Tattered and Torn" just like the real thing
- · Some Prime for Grime models feature paint scheme variations





HO RTR 50' FMC Offset Double Door Box Car

ETA: December 2021

All Road Names

PROTOTYPE HISTORY:

It was the mid 1970s, and the incentive per diem box car boom was just beginning. New, brightly painted box cars seemed to appear overnight. Many were lettered for various short lines. FMC (Food Machinery Corporation) was a significant builder of many of these cars. The 50' outside post, non-terminating end box car, became the foundation for new per diem cars built in the 1970s. The 50' FMC cars also varied in door configuration and style to better suit each customer. These models can still be seen today in the modern railroading scene.

MODEL FEATURES:

- Fully assembled and ready for your layout
- Separately applied grab irons, end ladders and brake wheel
- · Painted and printed for realistic decoration
- · Body mounted McHenry operating scale knuckle couplers
- Machined metal wheels with RP25 contours operate on all popular brands of track
- · Highly-detailed, injection-molded body
- Photoetched cross-over platform
- Weighted for trouble-free operation
- Replacement parts available
- · Minimum radius: 18"



