

Era: 1955+



ATH67340

ATH67343

HO RTR 40' Superior Door Box, DL&W #54376 HO RTR 40' Superior Door Box, DL&W #54392 HO RTR 40' Superior Door Box, DL&W #54408

## Elgin, Joliet & Eastern



Era: 1948+






HO RTR 40' Superior Door Box, EJ&E #61123

\* Union Pacific Licensed Product

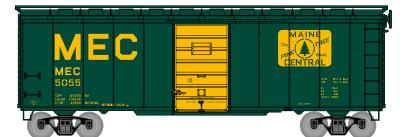


## HO 40' Superior Door Box

### **Maine Central**




Era: 1966+



ATH67344 ATH67345 ATH67346







ATH67347 ATH67348 ATH67349





Era: 1955+

HO RTR 40' Superior Door Box, SSW #33869 HO RTR 40' Superior Door Box, SSW #33897 HO RTR 40' Superior Door Box, SSW #33923

# All Road Names

#### **PROTOTYPE AND BACKGROUND INFO:**

Railroad boxcars are perhaps not only the best-recognized pieces of equipment ever put into service but also one of the most identifiable symbols of the industry itself. During the early years of the industry freight was hauled on simple flatcars or early gondolas. In Upstate New York was the burgeoning Mohawk & Hudson Railroad, the first chartered system in the United States which later became part of the New York Central, came up with the novel idea of covering its gondolas in 1833 since the railroad dealt with snow throughout much of the winter. The car's development continued to improve over the years such as switching from basic wood construction with steel outside-bracing, within the same size specifications; 40 feet, a standard size employed by the American Association of Railroads (AAR). What made boxcars great, at least in the eyes of the railroads, was, their ability to haul about anything! Railroads thrive on redundancy to maximize efficiency.

- MODEL FEATURES:
- Single Superior style door

BLIJË

STREAM

- Separately applied roof walk and brake wheel
- · Fully-assembled and ready to run out of the box
- · Highly-detailed, injection-molded body
- · Painted and printed for realistic decoration
- · Weighted for trouble free operation
- Passenger trucks with 33" machined metal wheels and RP25 contours operate on all popular brands of track
- Body mounted McHenry operating scale knuckle couplers
- Window packaging for easy viewing plus interior plastic blister safely holds the model for convenient storage
- Replacement parts available
- Minimum radius: 18"

