


HO 4 Car MoW Work Train


Announced: 01.23.15

Orders Due: 02.27.15

ETA: November 2015

Santa Fe







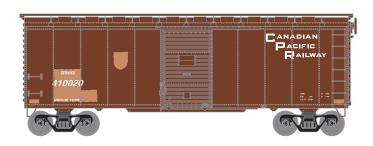



Era: 1970s -1990s


ATH5354

#205230, 189879, 200501, 205230

Canadian Pacific







◆□ CANAU GIAN □ PAGNIC□ GD◆ □ 307401□ GET □ □ 1985 □ 1985 □ 19

Era: 1970s -1990s

ATH5355

#410020, 400163, 338157, 307401






HO 4 Car MoW Work Train

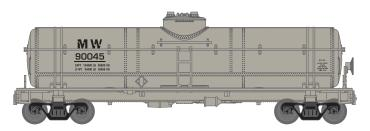
Announced: 01.23.15

Orders Due: 02.27.15

ETA: November 2015

Maintainence of Way








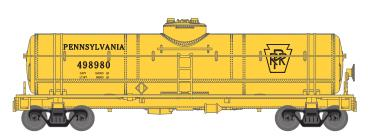



Era: 1970s -1990s ATH5356

#90021, 90045, 90017, 90115

Pennslyvania









Era: 1970s -1990s

ATH5357

#498317, 498980, 497018, 497918







HO 4 Car MoW Work Train


Announced: 01.23.15 Orders Due: 02.27.15

ETA: November 2015

Union Pacific*










Era: 1970s -1990s

ATH5358

#903603, 909961, 908076, 913140

Western Pacific*









Fra: 1970s -1990s

ATH5359

#8111, 1203, 9788, 0312X

MODEL FEATURES

- · Fully assembled and ready to operate
- Includes a tank car, gondola, derrick car and flat car
 Wheels with RP25 contours operate on Code 55, 70, 75, 83, 100 rail
- Cars are not available separately
- · Magnetically operated knuckle couplers

* Union Pacific Licensed Product

