



Announced: 12-16-08 Orders Due: 1-16-08


ETA: June 2009

50' FMC Combo Door



Era: 1970s -1990s Fully assembled


- · Screw mounted trucks for enhanced performance · Razor-sharp printing and painting
- McHenry® knuckle spring couplers
- Fully detailed molded under frames
- · Weighted for optimum operation




- 17282 Canadian National #1 17283 Canadian National #2
- \$17.98 \$17.98
- - 17288 Railbox/CN Patch #1 17289 Railbox/CN Patch #2
- \$17.98 \$17.98



- 17284 Missouri Pacific #1
 - 17285 Missouri Pacific #2
- \$17.98* \$17.98*
- 17290 SCL #1



\$17.98 17291 SCL #2 \$17.98



- 17286 Railbox Early #1
- 17287 Railbox Early #2
- \$17.98 \$17.98
- - 17292 UP/MP #1
 - 17293 UP/MP #2

\$17.98* \$17.98*

Athearn Trains • 1550 Glenn Curtiss Street • Carson, CA • 90746 310-763-7140 • fax 310-763-7449 • www.athearn.com