


## **HO Bathtub Gondola w/Load**

Announced 9.27.19

Orders Due: 10.25.19 ETA: September 2020

### **CP Rail**







Era: 1978+

HO RTR Bathtub Gondola w/Load, CP Black #799677 ATH29600 ATH29601 HO RTR Bathtub Gondola w/Load, CP Black #1 (3) ATH29602 HO RTR Bathtub Gondola w/Load, CP Black #2 (3) ATH29603 HO RTR Bathtub Gondola w/Load, CP Black #3 (3)

### Union Pacific\*










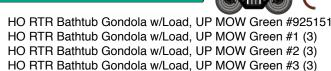
Era: 2005+

ATH29605 HO RTR Bathtub Gondola w/Load, UP Black #1 (3) ATH29606 HO RTR Bathtub Gondola w/Load, UP Black #2 (3) HO RTR Bathtub Gondola w/Load, UP Black #3 (3) ATH29607









### **Procor**









ATH29614 HO RTR Bathtub Gondola w/Load, PROCOR #2 (3) ATH29615 HO RTR Bathtub Gondola w/Load, PROCOR #3 (3)

\$34.98 Individual SRP \$99.98 3-Pack SRP

ATH29609

ATH29610

ATH29611





# HO Bathtub Gondola w/Load

Announced 9.27.19 Orders Due: 10.25.19

ETA: September 2020

David J Joseph Co.







#Ready2Rust

ATH29616 HO RTR Bathtub Gondola w/Load, DJJX #1105

ATH29617 HO RTR Bathtub Gondola w/Load, DJJX #1 (3) ATH29618 HO RTR Bathtub Gondola w/Load, DJJX #2 (3)

ATH29619 HO RTR Bathtub Gondola w/Load, DJJX #3 (3)

### Wisconsin Public Service







Era: 1991+

Era: 2005+

ATH29621 HO RTR Bathtub Gondola w/Load, WPSX #1 (3) ATH29622 HO RTR Bathtub Gondola w/Load, WPSX #2 (3) HO RTR Bathtub Gondola w/Load, WPSX #3 (3) ATH29623

### Sultran





ATH29626

ATH29627

HO RTR Bathtub Gondola w/Load, SULX #1006 HO RTR Bathtub Gondola w/Load, SULX #1 (3)

HO RTR Bathtub Gondola w/Load, SULX #2 (3)

HO RTR Bathtub Gondola w/Load, SULX #3 (3)

# **All Road Names**

#### PROTOTYPE AND BACKGROUND INFO:

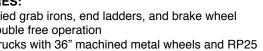
With the advent of rotary dumpers, the bathtub gondola allowed the railroads to haul more bulk cargo per carload than conventional open top hoppers. The absence of unloading gates and other appliances that affect internal capacity allowed for additional capacity per car. This improved transportation efficiency for these assigned service cars. The term "Bathtub" gondola is due to the internal shape of the car.

#### **MODEL FEATURES:**

- · Separately applied grab irons, end ladders, and brake wheel
- · Weighted for trouble free operation
- · Roller bearing trucks with 36" machined metal wheels and RP25 contours operate on all popular brands of track
- · Body mounted McHenry operating scale knuckle couplers
- · Minimum radius: 18"

#### PRIMED FOR GRIME MODELS FEATURE:

- Duplicated look and feel of "In Service" equipment: "Tattered and Torn" just like the real thing
- · Faded base colors matched to the prototype
- · Patches applied and shaped per road number matching each corresponding side to the prototype
- · Perfect starting point for adding grime and rust





#Ready2Rust

\$34.98 Individual SRP \$99.98 3-Pack SRP

