


HO 50' Single Plug Door Box

Announced 12.28.18 **Orders Due: 1.25.19**

ETA: December 2019

Santa Fe (Rail-O-Gram)






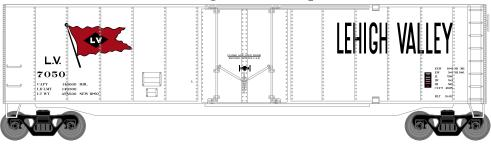
RND7029

HO 50' Plug Door Smooth Side Box, ATSF #524045

This unique car was painted by the Santa Fe, and was subsequently signed by many people in support of the SPSF merger proposal. Despite this, the merger was subsequently denied by the ICC.


Lehigh Valley

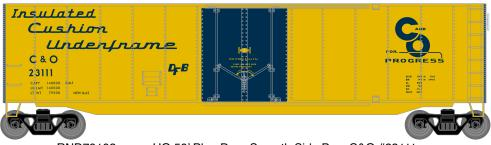





RND79099 RND79100 RND79101 HO 50' Plug Door Smooth Side Box, LV #7050 HO 50' Plug Door Smooth Side Box, LV #7051 HO 50' Plug Door Smooth Side Box, LV #7053

Chesapeake & Ohio








RND79102 RND79103 RND79104 HO 50' Plug Door Smooth Side Box, C&O #23111 HO 50' Plug Door Smooth Side Box, C&O #23277 HO 50' Plug Door Smooth Side Box, C&O #23315

Milwaukee Road







\$27.98_{SRP}

RND79105 HO 50' Plug Door Smooth Side Box, MILW #2602 RND79106 HO 50' Plug Door Smooth Side Box, MILW #2617 RND79107 HO 50' Plug Door Smooth Side Box, MILW #2650






HO 50' Single Plug Door Box

Announced 12.28.18 **Orders Due: 1.25.19**

ETA: December 2019


Penn Central

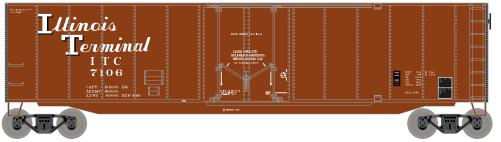




RND79108 HO 50' Plug Door Smooth Side Box, PC #360099 RND79109 HO 50' Plug Door Smooth Side Box, PC #360124 RND79110 HO 50' Plug Door Smooth Side Box, PC #360193

Illinois Terminal





RND79111 HO 50' Plug Door Smooth Side Box, ITC #7106 RND79112 HO 50' Plug Door Smooth Side Box, ITC #7125 RND79113 HO 50' Plug Door Smooth Side Box, ITC #7150

Texas & Pacific*





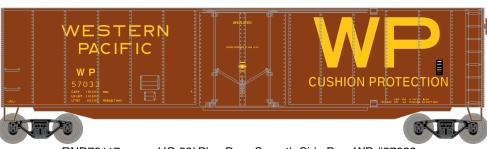


RND79114 HO 50' Plug Door Smooth Side Box, T&P #781317 RND79115 HO 50' Plug Door Smooth Side Box, T&P #781322 RND79116 HO 50' Plug Door Smooth Side Box, T&P #781331

Western Pacific*



\$27.98_{SRP}



RND79117 HO 50' Plug Door Smooth Side Box, WP #57033 RND79118 HO 50' Plug Door Smooth Side Box, WP #57047 RND79119 HO 50' Plug Door Smooth Side Box, WP #57092







HO 50' Single Plug Door Box

Orders Due: 1.25.19

ETA: December 2019

Announced 12.28.18

All Carriers

PRIMED FOR GRIME MODELS FEATURE:

 Duplicated look and feel of "In Service" equipment; "Tattered and Torn" just like the real thing



#Ready2Rust

- Faded base colors matched to the prototype
- Patches applied and shaped per road number matching each corresponding side to the prototype
- · Perfect starting point for adding grime and rust

PROTOTYPE AND BACKGROUND INFO:

Pullman Standard introduced the all steel PS-1 box car in several diffent sizes including 40', 50' and 60' lengths. Multiple door configurations and styles made these box cars very flexible. Pullman Standard had their own signature details, such as rolled non-terminating ends, and bow-tie stamped metal roofs. These were signature elements that identified the PS-1 among the other freight car builders of the time.

MODEL FEATURES:

- Fully-assembled and ready to run out of the box
- · Cars feature standard or cushioned underframe per prototype.
- · Highly-detailed, injection-molded body
- · Separately applied roof walk and brake wheel
- Positionable sliding doors
- · Painted and printed for realistic decoration
- · Weighted for trouble free operation
- 33" machined metal wheels with RP25 contours operate on all popular brands of track
- · Body mounted McHenry operating scale knuckle couplers
- Window packaging for easy viewing plus interior plastic blister safely holds the model for convenient storage
- · Replacement parts available
- · Minimum radius: 18"