

HO Single-Sheathed Box Car

Announced 02.26.16

Orders Due: 03.25.16 ETA: December 2016

Santa Fe








Fra: 1930s-1960s

HO 40' Single Sheathed Box Car, SF #124780 HO 40' Single Sheathed Box Car, SF #124994 RND85714 RND85715 HO 40' Single Sheathed Box Car, SF #125267

Canadian Pacific





Era: 1930s-1960s

HO 40' Single Sheathed Box Car, CPR #235502 RND85717 HO 40' Single Sheathed Box Car, CPR #237801 RND85718

Soo Line







Southern Pacific*





\$23.98 SRP



HO 40' Single Sheathed Box Car, SP #20145 RND85722 RND85723 HO 40' Single Sheathed Box Car, SP #20277 RND85724

HO 40' Single Sheathed Box Car, SP #20408

HO 40' Single Sheathed Box Car, SOO #75720



RND85721



HO Single-Sheathed Box Car

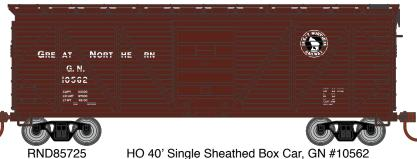
Announced 02.26.16

Orders Due: 03.25.16

ETA: December 2016

Great Northern






RND85725 RND85726 RND85727 HO 40' Single Sheathed Box Car, GN #10562 HO 40' Single Sheathed Box Car, GN #10707 HO 40' Single Sheathed Box Car, GN #10821

Rock Island







RND85728 RND85729 RND85730

HO 40' Single Sheathed Box Car, RI #140062

HO 40' Single Sheathed Box Car, RI #141526

All Road Names

MODEL FEATURES:

- · Separately applied brake wheel
- · Fully-assembled and ready to run
- · Highly-detailed, injection-molded body
- · Painted and printed for realistic decoration
- Machined metal wheels
- · Weighted for trouble free operation
- Wheels with RP25 contours operate on all popular brands of track
- · Body mounted McHenry operating scale knuckle couplers
- · Window packaging for easy viewing
- Interior plastic blister carton safely holds model for convenient storage
- Minimum radius: 15"

\$23.98 SRP

