

HO EMD Model 40 "Critter"


Announced: 11.28.14

Orders Due: 12.26.14

ETA: August 2015

Blue with Stripes



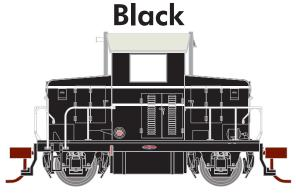




Era: Early 1940+

ATH89556







Era: Early 1940+

ATH89557



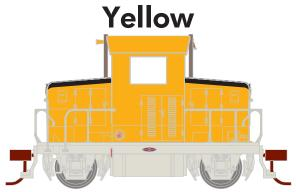




Era: Early 1940+

ATH89558







Era: Early 1940+

ATH89559





HO EMD Model 40 "Critter"

Announced: 11.28.14 Orders Due: 12.26.14

ETA: August 2015






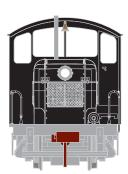


Era: Early 1940+

ATH89560







Era: Early 1940+

ATH89561

MODEL FEATURES

- · Separately-applied horn, exhaust stacks, bell
- See-through cab windows
 Fully-assembled and ready-to-run out of the box
- Painted and printed for realistic decoration
 Highly detailed, injection molded body
- Celcon handrails for scale appearance
- Quick Plug™ plug and play technology: DCC ready with both 8 and 9 pin connector unless noted
 Bi-directional constant lighting so headlight brightness remains consistent
- LED lighting
- McHenry operating scale knuckle couplers
- All-wheel drive with precision gears for smooth and quiet operation
 Heavy die-cast frame for greater traction and more pulling power
 All-wheel electrical pickup provides reliable current flow

- RTR motor with precision-machined flywheels for trouble free operation
 Wheels with RP25 contours operate on Code 55, 70, 75, 83, 80, 100 rail
 Window packaging for easy viewing, plus interior plastic blister safely holds the model for convenient storage
 Replacement parts available including motor brushes
- Minimum radius: 15"