

HO RTR 60' Berwick Hi-Cube Box Car

Announced 06.26.20

Orders Due: 07.31.20

ETA: June 2021

Santa Fe



ATH75150 ATH75151 ATH75152

HO RTR 60' Berwick Hi-Cube Box. ATSF #37502 HO RTR 60' Berwick Hi-Cube Box, ATSF #37569 HO RTR 60' Berwick Hi-Cube Box, ATSF #37583

Rio Grande



ATH75156 HO RTR 60' Berwick Hi-Cube Box, DRGW #63890 ATH75157 HO RTR 60' Berwick Hi-Cube Box, DRGW #63893 HO RTR 60' Berwick Hi-Cube Box, DRGW #63897 ATH75158

Norfolk & Western




ATH75162 HO RTR 60' Berwick Hi-Cube Box, NW #604520 ATH75163 HO RTR 60' Berwick Hi-Cube Box, NW #604529 ATH75164 HO RTR 60' Berwick Hi-Cube Box, NW #604531

PRIMED FOR GRIME MODELS FEATURE:


- · Faded base colors matched to the prototype, the perfect starting point for adding grime and rust
- · Patches applied and shaped per road number matching each corresponding side to the prototype
- Duplicated look and feel of "In Service" equipment; "Tattered and Torn" just like the real thing
- Some Prime for Grime models feature paint scheme variations

Conrail



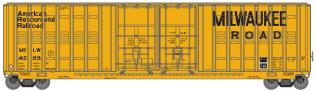
ATH75153 HO BTR 60' Berwick Hi-Cube Box CR/NYC #223343 ATH75154 HO RTR 60' Berwick Hi-Cube Box, CR/NYC #223359





ATH75155 HO RTR 60' Berwick Hi-Cube Box, CR/NYC #223393

Milwaukee Road

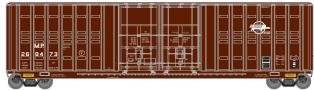


ATH75159 HO RTR 60' Berwick Hi-Cube Box, MILW #4299 ATH75160 HO RTR 60' Berwick Hi-Cube Box, MILW #4300 ATH75161 HO RTR 60' Berwick Hi-Cube Box. MILW #4302

Missouri Pacific*



HO RTR 60' Berwick Hi-Cube Box, MP #269469



ATH75166 HO RTR 60' Berwick Hi-Cube Box, MP #269473 ATH75167 HO RTR 60' Berwick Hi-Cube Box, MP #269488

All Road Names

#Ready2Rust

PROTOTYPE HISTORY:

Berwick Forge & Fabrication emerged as a freight car builder in the early 1970s as the Per Diem boxcar boom errupted. BFF built a variety of boxcar sizes in height and length including assigned service for many different railroads and shortlines.

MODEL FEATURES:

- · Fully assembled and ready for your layout
- · Detailed underbody including full brake gear
- Weighted for trouble free operation
- Replacement parts available
- Machined metal wheels with RP25 contours operate on all popular brands of track

- Separately applied wire grab irons and etched end platforms
- Machined metal wheels
- Body mounted McHenry operating scale knuckle couplers
- Minimum radius: 22"

Visit Your Local Retailer | Visit www.athearn.com | Call 1.800.338.4639

